Ann. Geophys., 42, 313–329, 2024 https://doi.org/10.5194/angeo-42-313-2024 © Author(s) 2024. This work is distributed under the Creative Commons Attribution 4.0 License.





Low-frequency solar radio type II bursts and their association with space weather events during the ascending phase of solar cycle 25

Theogene Ndacyayisenga^{1,2}, Jean Uwamahoro³, Jean Claude Uwamahoro¹, Daniel Izuikedinachi Okoh^{2,4}, Kantepalli Sasikumar Raja⁵, Akeem Babatunde Rabiu², Christian Kwisanga¹, and Christian Monstein⁶

Correspondence: Theogene Ndacyayisenga (ndacyatheogene@gmail.com)

Received: 8 February 2023 – Discussion started: 16 February 2023

Revised: 13 May 2024 - Accepted: 23 May 2024 - Published: 8 July 2024

Abstract. Type II solar radio bursts are signatures of the coronal shocks and, therefore, particle acceleration events in the solar atmosphere and interplanetary space. Type II bursts can serve as a proxy to provide early warnings of incoming solar storm disturbances, such as geomagnetic storms and radiation storms, which may further lead to ionospheric effects. In this article, we report the first observation of 32 type II bursts by measuring various plasma parameters that occurred between May 2021 and December 2022 in solar cycle 25. We further evaluated their accompanying space weather events in terms of ionospheric total electron content (TEC) enhancement using the rate of TEC index (ROTI). In this study, we find that at heliocentric distance $\sim 1-2 R\odot$, the shock and the Alfvén speeds are in the range 504-1282 and 368-826 km⁻¹, respectively. The Alfvén Mach number is of the order of $1.2 \le M_A \le 1.8$ at the above-mentioned heliocentric distance. In addition, the measured magnetic field strength is consistent with the earlier reports and follows a single power law $B(r) = 6.07r^{-3.96} G$. Based on the current analysis, it is found that 19 out of 32 type II bursts are associated with immediate space weather events in terms of radio blackouts and polar cap absorption events, making them strong indications of space weather disruption. The ROTI enhancements, which indicate ionospheric irregularities, strongly correlate with GOES X-ray flares, which are associated with the type II radio bursts recorded. The diurnal variability in ROTI is

proportional to the strength of the associated flare class, and the corresponding longitudinal variation is attributed to the difference in longitude. This article demonstrates that since type II bursts are connected to space weather hazards, understanding various physical parameters of type II bursts helps to predict and forecast the space weather.

1 Introduction

The interaction of coronal mass ejections (CMEs) and their shocks with the magnetosphere is the major cause of the strongest space weather events in the magnetosphere. Shocks can be observed at extreme ultraviolet, visible and radio wavelengths (Maguire et al., 2020; Carley et al., 2021). CMEs trigger space weather hazards by compressing the Earth's magnetosphere upon their arrival at the Earth, which results in channelling the particles into the Earth's atmosphere to produce auroras. CMEs are also responsible for geomagnetic storms, power grid disruptions, accelerating solar energetic particles (SEPs) events, etc. The energy released by explosive flares produces disruptions in the Earth's atmosphere within 8 min of the initial emission time (Salmane et al., 2018; Vourlidas et al., 2020). Solar flare radiations interact with ionosphere constituents, causing an immediate rise in total electron density of the ionosphere. The ex-

¹College of Science and Technology, University of Rwanda, P.O. Box 3900, Kigali, Rwanda

²United Nations African Regional Centre for Space Science and Technology Education – English (UN-ARCSSTE-E), Obafemi Awolowo University, Ile-Ife, Nigeria

³College of Education, University of Rwanda, P.O. Box 55, Rwamagana, Rwanda

⁴National Institute for Geophysics and Volcanology (INGV), 00143 Rome, Italy

⁵Indian Institute of Astrophysics, II Block, Koramangala, Bengaluru 560 034, India

⁶IRSOL, Istituto Ricerche Solari "Aldo e Cele Daccò", Università della Svizzera italiana, Locarno, Switzerland

tent of the ionospheric total electron content (TEC) enhancements appears to be determined by the category of solar flares (Liu et al., 2004, 2006; Kumar and Singh, 2012; Al-Awadi et al., 2023). During the peak of X-ray solar flares, ionospheric TEC abnormalities are frequently suppressed due to accelerated solar energetic particles (Oljira, 2023). The rate at which TEC varies temporally is related to the effective flare radiation flux (Wan et al., 2002). Enhanced TEC in the ionospheric D layer causes the absorption and blocking of high-frequency radio signals, resulting in significant radio blackouts (R3) (Al-Awadi et al., 2023). Radio blackouts are disruptions in wireless communication and global positioning satellite (GPS) systems that use radio waves to communicate through the ionosphere. The National Oceanic and Atmospheric Administration (NOAA) classifies radio blackouts into five levels, which occur when radio signals carried through the ionosphere are reduced or absorbed (Kumar and Singh, 2012). In addition to global navigation satellite system (GNSS) signals, ionospheric disturbances have a significant impact on high-frequency communications. Pi et al. (1997) developed an index known as the rate of change in TEC (ROT) that is based on the time rate of various phase changes in dual-frequency GNSS signals crossing the same ionospheric parcel and is expressed in TECU min⁻¹ (1 TECU = 10^{16} electrons m⁻²). Depending on the dualfrequency GPS signals, ROT explains the irregularities on various length scales. The standard deviation of the ROT is used to construct the rate of TEC index (ROTI), which has the same unit as ROT (e.g. Pi et al., 1997; Cherniak et al., 2014; Liu et al., 2019). ROTI describes the small-scale irregularity of the line-of-sight electron content resulting from the ionosphere (Pi et al., 1997; Liu et al., 2019). During the solar minimum, the corotating interaction regions (CIRs) are the principal source of energetic particles in the heliosphere (e.g. McDonald et al., 1976; Van Hollebeke et al., 1978; Richardson et al., 1993). CIRs develop when a stream of rapid solar wind emerges from a coronal hole that reaches to low latitudes and overtakes a parcel of slow solar wind generated by the Sun at earlier times. The solar rotation causes these plasmas of different speeds to become radially aligned and interact (e.g. Gosling and Pizzo, 1999). This interaction generates a compression area that revolves with the Sun and can amplify to produce shocks that accelerate particles. The radio emissions that occur in the solar atmosphere to interplanetary space arise from a broad range of physical phenomena with space weather implications (e.g. flares, solar energetic particles, CMEs and shocks, Fleishman et al., 2020; Nindos, 2020; Vourlidas et al., 2020). Solar radio bursts (SRBs) originate from different altitudes in the solar atmosphere, and they are observed over a wide range of wavelengths from millimetres to decametres. Plasma density, electron beam density, injected electron beam speed, local turbulence levels, etc., all have a significant impact on the generation of various solar radio bursts (Sasikumar Raja et al., 2022a). Furthermore, electron density, magnetic field and

turbulence levels change with the solar cycle phase (Sasikumar Raja et al., 2019, 2021; Ndacyayisenga et al., 2021). Moreover, it is obvious that the phase of solar activity affects the multiple coronal features outlined above, which in turn influences the formation of SRBs. Wild et al. (1963) classified SRBs into five types according to their morphologies of their dynamic spectra and their origin. Of the five types, type II, III and IV bursts are relevant to space weather study because they are associated with space weather drivers, such as shock waves (type II bursts; Cairns et al., 2003; Cane and Erickson, 2005; Chernov and Fomichev, 2021), streams of electrons propagating along open magnetic field lines (type III bursts; Reid and Ratcliffe, 2014, for a review) and CMEs or post-flare loops (type IV bursts; Nindos et al., 2008; Kumari et al., 2021). In the present paper, metric type II radio bursts observed from the ground by extended Compound Astronomical Low frequency Low cost Instrument for Spectroscopy and Transportable Observatory (herein e-CALLISTO) (Benz et al., 2005, 2009) are studied. First discovered by Payne-Scott et al. (1947), type II radio bursts are among the most powerful events in the solar radio emission observed at metric wavelengths (e.g. Wild and McCready, 1950). At present, it is generally accepted that type II radio emissions are excited by magnetohydrodynamic (MHD) shock waves driven by solar flares, CMEs and fast plasma flow in the magnetic reconnection regions (Maia et al., 2000; Pick et al., 2006; Temmer et al., 2010; Grechnev et al., 2011; Vasanth et al., 2011; Kumari et al., 2017; Gopalswamy et al., 2018; Zucca et al., 2018; Chernov and Fomichev, 2021; Koval et al., 2023). Physical properties of metric type II radio bursts, including but not limited to drift rate, starting frequency and duration, are used to study the dynamics of the middle and upper solar corona. For example, the Alfvén Mach number, $M_A = V_S/V_A$ (V_S and V_A are shock and Alfvén speeds, respectively), is calculated using three different methods: (i) from shock geometry in extreme ultraviolet (EUV) images, (ii) from the ratio of the CME speed to the Alfvén speed and (iii) using shock parameters derived from type II radio-band-splitting phenomena (Vršnak et al., 2002; Maguire et al., 2020; Koval et al., 2023). A recent study by Maguire et al. (2020) showed that these three methods give consistent results after their comparative analysis. By analysing one or two events, many authors (e.g. Cho et al., 2013; Cunha-Silva et al., 2015; Kumari et al., 2017; Maguire et al., 2020; Lata Soni et al., 2021; Kouloumvakos et al., 2021; Mann et al., 2022) have determined the magnetic field strengths and examined the spatial and temporal evolution of shock properties, as well as the conditions responsible for type II radio emissions during the high solar activity of solar cycle 24. There have been few works completed during the rise and fall phases of solar cycle 24 (e.g. Gopalswamy and Yashiro, 2011; Vasanth et al., 2014). Kim et al. (2012), on the other hand, covered the entire solar cycle 23. In the current study, a number of events are analysed during the ascending phase of solar cycle 25 which started in December 2019 (Kallunki et al., 2021; Ahluwalia, 2022; Brajša et al., 2022). In this article, we apply the Rankine–Hugoniot density jump relation and parameters of type II radio bursts to estimate the parameter of shock waves (shock and the Alfvén speed and the Alfvén Mach number) of metric type II radio bursts observed by *e*-CALLISTO and then analyse their space weather implication in terms of the ionospheric TEC enhancements using ROTI variability on daily basis.

2 Observation

2.1 Type II radio burst observation

The radio data presented in the current work were observed by e-CALLISTO from May 2021 to December 2022 in solar cycle 25. First, we selected a number of radio events from the observations made by the instrument (https://e-callisto.org, last access: 19 February 2024) and selected 32 well-separated type II radio bursts whose morphologies are clear. We then examined their association with the current solar phenomena to give insights into the status of the ascending phase of the solar cycle 25. In order to investigate the implications of space weather in terms of TEC, each selected type II radio burst was associated with a coronal mass ejection (CME) and an onset of a solar flare. The flare records were checked from the solar monitor (https://solarmonitor.org/, last access: 19 February 2024). The CME parameters were taken from the Large Angle and Spectrometric COronagraph (LASCO C2) on board the Solar and Heliospheric Observatory (SOHO; Brueckner et al., 1995) catalogue updated to 30 December 2022.

2.2 Derivation of shock characteristic parameters

In this study, first we measured the bandwidth (BDW) of each type II radio burst. Because all of the type II bursts do not show a band-splitting feature, the BDW of the fundamental band is linked to the ambient density jump to ensure consistency in computation.

$$BDW = \frac{f_{\rm u} - f_{\rm l}}{f_{\rm l}},\tag{1}$$

where f_u and f_l denote the upper and lower frequencies, respectively, of the fundamental emission band. Figure 1 shows an example of type II radio burst from 03:28:25 to 03:32:30 UT on 17 April 2022 for which f_u and f_l are indicated. This burst is associated with an X1.1 flare that started at 03:17 UT and stopped at 03:51 UT in NOAA active region 12994.

The values of BDW were used to estimate the density jump across the shock (Vršnak et al., 2001, 2002; Cho et al., 2007; Nedal et al., 2019) χ via the relation

$$\chi = (BDW + 1)^2. \tag{2}$$

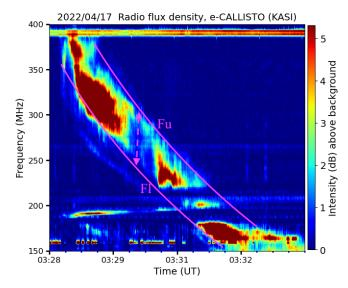


Figure 1. Type II radio burst from 03:28:25 to 03:32:30 UT observed by the South Korean Astronomy and Space science Institute (KASI) on 17 April 2022. $F_{\rm u}$ and $F_{\rm l}$ denote the upper and lower frequencies of the fundamental band of the type II radio emission.

By assuming low plasma ratio ($\beta \to 0$) for a perpendicular shock in the corona (Vršnak et al., 2001, 2002), the density jump allows one to compute the Alfvén Mach number (M_A) using the Rankine–Hugoniot approximation as follows:

$$M_{\rm A} = \sqrt{\frac{\chi(\chi + 5)}{2(4 - \chi)}}.\tag{3}$$

It has been shown that the rate of change in the frequency of metric type II radio bursts is related to the shock speed and the electron density gradient in the solar corona (e.g. Gopalswamy, 2011; Vemareddy et al., 2022) via the following:

$$V_{\rm s} = -\frac{2r}{\alpha} \left(\frac{1}{f}\right) \left(\frac{\mathrm{d}f}{\mathrm{d}t}\right),\tag{4}$$

where r is the shock formation height, α is a fitted empirical index of density variation over the heliocentric distance, f is the starting frequency, and $\frac{\mathrm{d}f}{\mathrm{d}t}$ is the frequency drift rate. The electron density decreases with heliocentric distance from the Sun, according to the power law $n_{\mathrm{e}}(r) \propto r^{-\alpha}$. Three different density models by Newkirk (1967), Saito et al. (1977) and Leblanc et al. (1998) describe the variation in the electron density in the corona and interplanetary medium. With these models, it has been observed that within one to three solar radii (R_{\odot}) , the electron density is directly proportional to r^{-6} in the corona and directly proportional to r^{-2} beyond few tens of solar radii. Because the type II radio observed has all occurred in the range of $\sim 1-2$ R_{\odot} , α is chosen to be 6.13 (Gopalswamy, 2011). The Alfvén velocity is directly related to the shock speed as

$$V_{\rm A} = \frac{V_{\rm s}}{M_{\rm A}}.\tag{5}$$

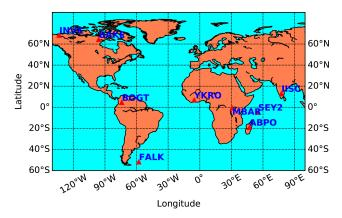


Figure 2. Geographic locations of some GNSS station codes used for this study (FALK is the Falkland Islands (Islas Malvinas), British Overseas Territories; ABPO is in Madagascar; MBAR is in Uganda; SEY2 is the Seychelles; IISC is for India; YKRO is for Côte d'Ivoire; BOGT is in Colombia; BAKE is in Canada; and INVK is in Canada).

In the region surrounding a CME, the ambient magnetic field strength (*B*) of the plasma can be estimated using the following relation (Vršnak et al., 2002; Cho et al., 2007; Lata Soni et al., 2021):

$$B[G] = 5.1 \times 10^{-5} \times f_1[\text{MHz}] \times V_A[\text{km s}^{-1}],$$
 (6)

where f_1 is the lower frequency of the fundamental frequency band.

2.3 Ionospheric data and solar energetic particles

Data from ground-based GPS receiver stations around the world were used to analyse the ionospheric TEC for disturbed days identified by type II radio burst observations in this study. These include the African Geodetic Reference Frame (AFREF) database (http://afrefdata.org/, last access: 12 February 2024) and UNAVCO Archive of GNSS Data (https://www.unavco.org/, last access: 12 February 2024). Figure 2 maps the geographic locations of some GNSS stations used in the current study for reference.

As GPS data are usually provided in a Receiver Independent EXchange (RINEX) format, TEC were derived from RINEX files using the GPS TEC software developed at Boston College, assuming a thin-shell ionosphere at the altitude of 350 km. Details on the software used to derive TEC are provided in Seemala and Valladares (2011) and Uwamahoro et al. (2018) and references therein. To reduce the multipath effects on slant TEC (STEC), the elevation angle was fixed to 30°. The ROT was calculated using Eq. (7) proposed by Pi et al. (1997) and has been utilized by several researchers to explore ionospheric irregularities (Azzouzi et al., 2015; Liu et al., 2016, 2019; Dugassa et al., 2020; Habyari-

mana et al., 2023).

$$ROT = \frac{STEC_{k+1} - STEC_k}{\Delta t_k},$$
(7)

where STEC $_{k+1}$ and STEC $_k$ are the STEC values at two successive epochs, and Δt_k is the time difference between them equivalent to 30 s for the International GNSS Service (IGS) given in Fig. 2. Equation (8) was used to calculate the ROTI, which was defined as the standard deviation of ROT over 5 min.

$$ROTI = \sqrt{\langle ROT^2 \rangle - \langle ROT \rangle^2},$$
 (8)

where the <> stands for the time-averaged value. The solar energetic particles were taken from the database at https://cdaweb.gsfc.nasa.gov/ (last access: 19 February 2024).

3 Results and discussion

3.1 Comparison and analysis

During the ascending phase of the solar cycle 25, the *e*-CALLISTO network observed a series of solar radio bursts in the range from 5 to 870 MHz. With the interest of space weather diagnostics, 32 well-separated type II radio bursts observed are presented in this study. Table 1 lists the spectrometers used in this study, as well as their geographic locations, frequency range of observation and number of radio bursts taken at each station. All spectrometers are observing in a narrow frequency range of few tens of megahertz.

Using the radio parameters such as bandwidth, drift rate and starting frequency, the shock characteristics from each radio event have been estimated. Table 2 illustrates each type II radio burst selected and the associated CME, GOES soft X-ray flares and shock characteristics. The first column of this table is the numbering index of the events, the next four columns are the date of the radio events in the format dd/mm/yyyy and hh:mm, their starting frequencies, f (MHz), their drift rates (MHz s⁻¹) and their shock formation heights (R_{\odot}) estimated using the relation f(r) = $307.87r^{-3.78} - 0.14$ (Gopalswamy et al., 2013). Columns 6 to 9 are the GOES soft X-ray flare parameters (start, class, NOAA region and location), followed by two columns that present the CME onset and speed, respectively. Columns 12 to 15 present the shock characteristics (density jumps, Mach numbers, shock and Alfvén velocities, respectively), while the last column of this table presents the estimated ambient magnetic field strength B (Gauss).

There is a strong correlation (CC = 0.98) between the drift rates and starting frequencies of the type II radio bursts (Fig. 3), which are the key parameters to estimate the shock speeds from the dynamic spectra. Higher starting frequency have higher drift rates (Umuhire et al., 2021). Such a correlation agrees well with the previous studies, giving slopes of

 Table 1. e-CALLISTO Spectrometers, their geographical locations and their frequency ranges.

No.	File ID	Country	Lat (°)	Long (°)	Obs. frequency range (MHz)	No. of events
1	Australia-ASSA	Australia	-34.66	139.64	15–87	11
2	Arecibo Observatory	Puerto Rico, USA	18.22	-66.59	15–87	9
3	GREENLAND	Greenland	67.00	-50.72	10–110	3
4	ALASKA-HAARP	USA	62.40	-150.20	5–87	2
5	ALMATY	Kazakhstan	43.22	76.83	45–165	1
6	BIR	Ireland	16.61	77.51	10–100	2
7	INDIAN-OOTY	India	11.41	76.69	45–165	1
8	KASI	South Korea	36.35	127.38	150-400	1
9	MEXICO-LANCE	Mexico	19.81	-101.69	50–90	1
10	SWISS-Landschlacht	Switzerland	47.63	9.25	15–87	1

Table 2. Type II radio bursts observed by *e*-CALLISTO during the ascending phase of solar cycle 25 and their associated CMEs, GOES soft X-ray flares and estimated shock characteristics.

	Type II burst event				Soft 2	X-ray flare		C	Shock characteristics						
No.	Date (UT)	f (MHz)	Drift rate (MHz ⁻¹)	Height R_{\odot}	Start (UT)	Class	NOAA	Location	Onset (UT)	Speed (km ⁻¹)	х	М	$V_{\rm s}$ $({\rm km}^{-1})$	$V_{\rm A} \ ({\rm km}^{-1})$	B field
1	22/05/2021 02:57	86	-0.13	1.4	02:47	C6.1	12824	N18E25			1.6	1.5	752	504	1.5
2	23/06/2021 07:05	73	-0.10	1.5	06:43	C3.4	12833	N14E89	07:24	390	1.5	1.4	668	464	1.2
3	25/07/2021 04:54	64	-0.11	1.5			F. S.		05:48	237	1.3	1.2	785	637	1.6
4	28/08/2021 05:10	64	-0.11	1.5	05:01	C7.0	12860	S31E06			1.7	1.6	894	556	1.2
5	09/10/2021 06:34	75	-0.11	1.5	06:19	M1.6	12882	N18E06	07:00	712	1.6	1.5	735	496	1.3
6	09/10/2021 06:49	31	-0.04	1.9	06:19	M1.6	12882	N18E06	07:00	712	1.3	1.3	706	561	0.7
7	28/10/2021 15:28	90	-0.18	1.4	15:17	X1.0	12887	S26W07	15:48	1519	2.0	1.8	1273	697	1.6
8	20/12/2021 11:27	87	-0.14	1.4	11:12	M1.8	12908	S20W01	12:36	386	1.7	1.6	750	479	1.5
9	12/01/2022 04:28	69	-0.11	1.5			F. S.		03:12	433	1.8	1.7	816	479	1.1
10	12/02/2022 08:33	173	-0.36	1.2	08:25	M1.4	12939	S17W82	08:12	785	1.3	1.2	792	659	4.1
11	02/03/2022 17:42	67	-0.11	1.5	17:31	M2.0	12958	N15E29	18:24	248	1.9	1.7	924	532	1.1
12	14/03/2022 17:20	98	-0.13	1.4	17:13	B8.5	12964	S30W86	17:48	534	1.9	1.7	883	506	1.2
13	25/03/2022 05:15	66	-0.12	1.5	05:02	M1.4	12974	S18E37	06:12	433	1.5	1.4	801	590	1.6
14	28/03/2022 11:23	87	-0.15	1.4	10:58	M4.0	12975	N18W04	12:12	335	1.8	1.7	951	554	1.4
15	30/03/2022 17:33	72	-0.11	1.5	17:21	X1.3	12975	N13W31	18:00	493	1.9	1.8	1128	654	1.1
16	31/03/2022 18:34	67	-0.13	1.5	18:17	M9.6	12975	N12W47	19:12	489	2.0	1.8	1081	594	1.3
17	02/04/2022 13:24	71	-0.15	1.5	12:56.	M3.9	12975	N12W68	13:36	686	1.8	1.6	1038	631	1.5
18	17/04/2022 03:28	382	-0.83	0.9	03:17	X1.1	12994	N12E88	03:48	728	1.2	1.2	828	711	7.8
19	21/04/2022 02:00	85	-0.15	1.4	01:47	M9.6	12993	N22E23	02:36	828	1.7	1.5	1070	696	1.6
20	21/04/2022 22:47	69	-0.11	1.5	22:39	C1.6	12993	N12E25	23:12	389	1.4	1.3	791	591	1.4
21	30/04/2022 13:46	83	-0.13	1.4	13:37	X1.1	12994	N16W88	14:00	535	1.7	1.5	936	610	1.4
22	30/04/2022 19:50	80	-0.12	1.4	19:42	M1.9	12994	N16W88	20:12	793	1.7	1.6	855	543	1.3
23	04/07/2022 13:35	69	-0.13	1.5	12:23	C5.1	13050	N17E36	11:36	256	1.7	1.6	918	581	1.4
24	05/07/2022 04:16	69	-0.10	1.5	03:59	C9.8	13045	S20W18	05:00	515	1.6	1.5	761	512	1.2
25	14/08/2022 12:05	70	-0.08	1.5	11:50	C2.4	13076	N21W14	13:25	411	1.4	1.3	512	402	1.1
26	18/08/2022 12:12	62	-0.16	1.6			F. S.		11:00	1131	1.7	1.6	1282	826	1.9
27	19/08/2022 04:35	81	-0.10	1.4	04:14	M1.6	13078	S27W48	04:49	695	1.3	1.2	504	420	1.4
28	23/09/2022 18:02	67	-0.12	1.5	17:48	M1.7	13110	N16E84	18:12	687	2.0	1.8	1010	548	1.1
29	29/09/2022 12:06	80	-0.10	1.4	11:50	C5.7		N26E86	12:24	321	1.5	1.4	672	473	1.2
30	09/11/2022 20:03	89	-0.11	1.4			F. S.		20:36	371	1.5	1.4	618	435	1.3
31	03/12/2022 17:44	84	-0.13	1.4	17:36	M1.2	13157	N14E89			1.8	1.8	857	518	1.3
32	14/12/2022 08:30	160	-0.22	1.2	08:24	M1.1	13162	S16W89	08:48	402	1.9	1.8	657	368	1.7

 $\epsilon = 1.89$ and $\epsilon = 1.33$, respectively (e.g. Vršnak et al., 2002; Umuhire et al., 2021).

From Table 2, it is clearly observed that 4 out of 32 radio events are not associated with any solar flare because they originate from the far side on the solar surface, but the shocks generating these bursts were excited by associated CMEs. It is also noticed that 19 out of 28 are connected with intense GOES X-ray flares (M and X classes),

which is compatible with their speeds, as well as estimated shock speeds. We derived the shock and Alfvén speeds of these type II radio bursts of the order of 504–1282 and 368–826 km⁻¹, respectively, at heliocentric distance ~ 1 –2 R_{\odot} . Comparatively, values are consistent with the measurements reported by Cunha-Silva et al. (2015); Minta et al. (2023) about 590–810 and 250–550 km⁻¹, respectively, at ~ 1.2 –1.8 R_{\odot} . The Alfvén speeds from the current work are also

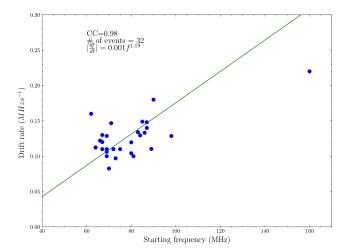


Figure 3. Scatterplot between the absolute drift rates $\left(\left|\frac{\mathrm{d}f}{\mathrm{d}t}\right|\right)$ and the starting frequency (f_{S}) for all 32 metric type II radio bursts. The power law least squares fits and the corresponding correlation coefficient (CC) are shown.

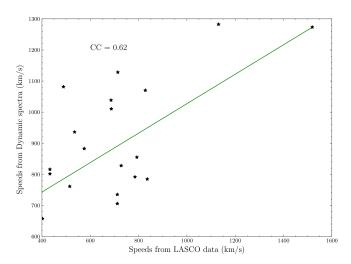


Figure 4. Scatterplot showing the correlation between the speeds from LASCO FOV and speeds derived from dynamic spectra. Higher values of speeds obtained from dynamic spectra are attributed to the radio source, which propagates at faster speeds due to the interaction of slow CMEs with background magnetized coronal plasma (Tan et al., 2019).

in agreement with the range of the Alfvén speeds of 140–460 km⁻¹ over 1.2–1.5 R_{\odot} and 259–982 km⁻¹ over 3–15 R_{\odot} given in Gopalswamy and Yashiro (2011) and in Kim et al. (2012), respectively. Figure 4 presents the correlation between the speeds from the LASCO field of view (FOV) and the speeds derived from the dynamic spectra.

The Table 2 observations and Fig. 4 show that there are estimated shock speeds that are faster than CME speeds from LASCO FOV, and vice versa. The difference in CME speed between dynamic spectra and LASCO is attributed to the CME's central position angle as observed by LASCO, im-

plying that the shock may be weakened and dissipated before entering LASCO FOV (Gopalswamy et al., 2011). On the other hand, the shock decelerates in the case of a decline in its intensity or when it breaks. The type II burst only serves as a time marker for when the shock occurs. It should be noted that type II radio emission can come from anywhere on the shock front, namely the nose or the flanks, depending on which location is best for electron acceleration (Gopalswamy et al., 2013). Solar radio type II bursts associated with slow CMEs are thought to be generated from non-thermal electrons accelerated by a moving magnetic reconnection when slow CMEs interact with the background magnetized coronal plasma (Tan et al., 2019). Furthermore, a recent study confirmed that observing a type II radio burst is evidence of shock acceleration in the solar corona (Chernov and Fomichev, 2021). The Alfvén Mach numbers in the range ~ 1.2 –1.8 at ~ 1 –2 R_{\odot} are consistent with the measurements of about 1.1-1.9 at \sim 1.3-2.5 $R\odot$ reported by Vršnak et al. (2002) and that of Cunha-Silva et al. (2015) of the order of 1.4 to 1.7 at \sim 1.2–1.8 R_{\odot} . The magnetic field strength is an important parameter that influences the dynamical eruption of CMEs in the solar atmosphere (Sasikumar Raja et al., 2014; Carley et al., 2017). High-starting type II radio bursts are associated with coronal shocks that are closer to the solar surface. As a result, high magnetic field values are expected. Figure 5 demonstrates the variation in the magnetic field strength estimated in this study (Eq. 6) relative to the quiet Sun magnetic field model $B(r) = \frac{a}{r^2}$ with a = 2.2 (Gopalswamy et al., 2001) and Dulk and McLean (1978) empirical model for the magnetic field above active region $B(r) = 0.5(r-1)^{-1.5}$. The magnetic field has been calculated in the range 0.5 < B < 8 G at $\sim 1-2 R_{\odot}$, which shows excellent consistency with earlier research and is fitted with a single power law distribution of the type B(r) = $6.07r^{-3.96}G$, as represented by the dotted black curve in Fig. 5.

However, Rankine-Hugoniot jump relation has been used by a number of researchers to derive shock parameters. For example, with this technique, Smerd et al. (1974, 1975) found $1.2 \le M_A \le 1.7$ and $0.3 \le B \le 4G$. The same technique was applied by Vršnak et al. (2002), who reported a magnetic field strength in the range 1-8 G at heliocentric distance of $\sim 1.6R_{\odot}$. A field strength of 6–5 G at ~ 1.5 – $1.77 R_{\odot}$ is reported by Ramesh et al. (2010). Dulk and McLean (1978) and Sasikumar Raja et al. (2022b) have given a detailed review on solar coronal magnetic fields measured using different techniques and at different wavelengths of the electromagnetic spectrum. A recent work has reported that two necessary conditions for type II radio emissions, (i) relatively intense shock waves (the Mach number should exceed a certain value M_{cr}) and (ii) perpendicular shock waves, are required (Chernov and Fomichev, 2021). Our values of Mach numbers $1.2 \le M_A \le 1.8$ agree well with these conditions. In Table 3, the statistical findings from this study and ear-

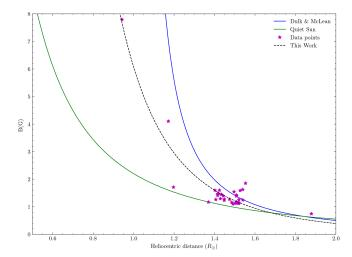


Figure 5. Comparison of the magnetic field strength from the current study, the quiet Sun magnetic field model (Gopalswamy et al., 2001) and the empirical magnetic field relation (Dulk and McLean, 1978). The magnetic values estimated are all above the quiet Sun magnetic model, and the pattern is close to the empirical model, which confirms that the Sun was awake.

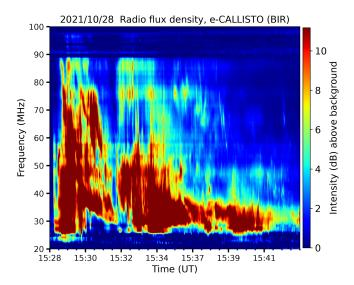


Figure 6. Type II radio emissions observed on 28 October 2021 overlapped by a type IV radio emission from 15:32 to 15:43 UT.

lier research that examined more than two radio events are summarized and compared.

3.2 Associated space weather implication

The ascending phase of solar cycle 25 is characterized by more intense solar activity than expected (e.g. Dang et al., 2022; Hapgood et al., 2022; Kataoka et al., 2022). Tan (2011) and Sarp et al. (2018) show that solar cycle 25 is more active than the previous cycle and is more consistent with actual observations as predicted. Furthermore, Du (2020) estimated that the maximum peak of cycle 25 would be 30% stronger

than that of cycle 24. These indicate that the activity would be high, and we use this advantage to track the intensity of early space weather events in the current cycle. To account for ionospheric irregularities caused by concurrent GOES Xray flares, type II solar radio bursts were utilized as selection criteria for disturbed days due to their association with solar phenomena such as radio blackouts. The ROTI were examined on 25 type II radio bursts, which are linked to both solar flares and CMEs, by selecting GNSS stations in either equatorial, mid-latitude or high-latitude regions. Furthermore, the ROTI classifies the irregularities of the ionospheric TEC as no TEC irregularity (ROTI $< 0.25 \, \text{TECU min}^{-1}$), weak $(0.25 \le ROTI < 0.5 TECU min^{-1})$, moderate $(0.5 \le ROTI)$ $< 1.0 \,\mathrm{TECU\,min^{-1}})$ and strong (ROTI $> 1.0 \,\mathrm{TECU\,min^{-1}})$ (Liu et al., 2016). It is worth noting that four major solar energetic particles (> 10 MeV; SEPs) occurred on days when type II radio bursts are observed, and these dates are used as illustrative examples in this study.

3.2.1 28 October 2021 event

Type II radio bursts on 28 October 2021 were recorded by the CALLISTO spectrometer, Birr Castle, Ireland. This type II burst is recorded in the time range from 15:28 to 15:38 UT, which overlapped by a type IV radio burst from 15:32 to 15:43 UT as indicated in Fig. 6. This radio event is associated with the GOES soft X-ray flare of X1.0 class that started at 15:17 UT, peaked at 15:35 UT and stopped at 15:38 UT from the NOAA active region (AR) 12 887 explosion.

It is also associated with energetic halo CME observed by LASCO C2 coronagraph with onset at 15:48 UT with a speed of 1519 km⁻¹. This CME did not reach near the Earth, and therefore, no geomagnetic storm was recorded in next 5 d. It is observed that a few minutes after the type II had started, an enhancement of protons took place as an effect of radio blackout (R3; major, https://spaceweather.com/images2021/28oct21/blackout_x1.jpg, last access: 15 February 2024) which affected the whole South America and Atlantic Ocean. Figure 7 depicts the ionospheric irregularities in terms of ROTI observed in different region of the globe.

It is noted that the flare has no direct interaction with the magnetosphere, but its radiation agents (X-rays, UV and EUV) perturb the ionosphere by increasing the ionization which in turn causes the signal delay in global navigation satellite systems (GNSSs) (e.g. Amory-Mazaudier et al., 2017). Figure 7 clearly shows that there is no ionospheric perturbation associated with the X1.0 flare in the equatorial region over Seychelles (Fig. 7a), whereas ROTI is strongly suppressed in the mid-latitude zone over India (Fig. 7b). The ROTI profile in high-latitude region over Colombia (Fig. 7c) is consistent with the X1.0 flare flux profile (Fig. 7d). According to Habarulema et al. (2022), the F2 layer was unaffected by the X1.0 flare on 28 October 2021. However, ROTI is strongly suppressed in equatorial region (SEY2) when substantial SEP arrives at 17:00 UT. On this day, a major SEP (>

Epoch (R_{\odot})	No. of events Citation	Mean shock	Mean Alfvén	B-field range	Height range	Citation
2021–2022	32	860	566	8-0.5	1.0-2.0	This work
2013-2014	4	739	579	1.8-1.3	1.7-1.9	Kishore et al. (2016)
1996-2007	10	1288	555	0.105 - 0.006	3–15	Kim et al. (2012)

Table 3. Comparison of the statistical findings of this study and previous studies that analysed more than two radio events.

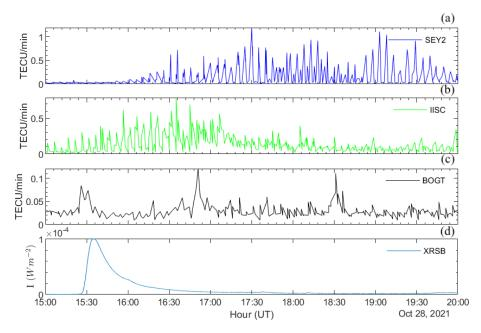


Figure 7. Variability in the ROTI in the (a) equatorial region (SEY2), (b) mid-latitude region (IISC), (c) high-latitude region (BOGT) and (d) associated GOES soft X-ray X1.0 flare intensity profile.

10 MeV) is observed with an onset time of roughly 17:00 UT on the high-energy detector (HED) on board the Solar and Heliospheric Observatory (SOHO) Energetic and Relativistic Nuclei and Electron (ERNE) experiment, as shown in Fig. 8.

However, the neutron monitor (https://gle.oulu.fi/, last access: 16 February 2024) recorded the SEP on 28 October 2021 as a ground-level event (GLE) that started at 15:46 UT (Klein et al., 2022).

3.2.2 28 March 2022 event

The solar activity is seen to be high during March 2022. This is due to a number of solar events observed and recorded during this month where seven type II radio events were recorded in March 2022. Figure 9 presents a type II radio burst observed by the *e*-CALLISTO network at Arecibo Observatory in Puerto Rico, USA, from 11:23:12 to 11:28:37 UT on 28 March 2022 within the 87–32 MHz frequency range. This burst is overlapped by a type IV radio burst that occurred from 11:26 to 11:36 UT. These bursts are associated with a GOES soft X-ray flare M4.0 that started at 10:58 UT, peaked at 11:29 UT and stopped at 11:45 UT

from NOAA 12 975. This eruption also produced a tsunami in the solar atmosphere (see https://sdo.gsfc.nasa.gov/data/dailymov/movie.php?q=20220328_1024_0193, last access: 15 February 2024).

The bursts are also associated with a partial halo CME with speed of 335 km⁻¹, and the CME was off the Sun-Earth line because no geomagnetic storm is linked to it. However, the flare and the tsunami accelerated protons that hit the Earth's magnetosphere and caused a minor radiation storm. The enhancement of proton events is revealed by the radio blackout that cover the whole African continent (https: //spaceweather.com/images2022/28mar22/blackout.jpg, last access: 15 February 2024) and the polar cap absorption event (PCAE) that occurred after about 02:40 UT from the burst onset (https://spaceweather.com/images2022/28mar22/ pca.jpg, last access: 15 February 2024). This event is a signature of the solar proton enhancement where the high frequency (HF) and very high frequency (VHF) are absorbed while low and very low frequencies are reflected at a low altitude. Previous works showed that solar flares that cause solar energetic particles (SEPs) are usually accompanied by radio bursts and noise storms that disturb the ionospheric TEC

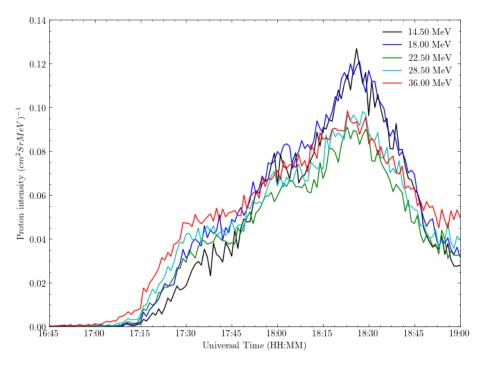


Figure 8. Profile of the particle intensity of the SEP on 28 October 2021 in five energy levels, with the onset at 17:00 UT and peak at 18:26 UT.

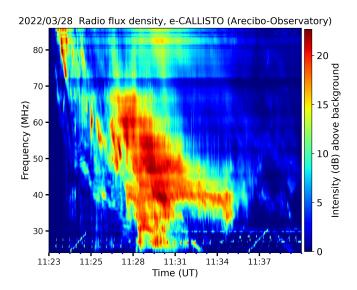


Figure 9. The type II radio emissions that are observed on 28 March 2022 from 11:23:12 to 11:28:37 UT followed by a type IV radio bursts from 11:26 to 11:36 UT.

(Ranta et al., 1993) and mostly observed 20 min to 20 h after the solar flare (Mitra, 1974; Kavanagh et al., 2004; Perrone et al., 2004). They also showed that SEPs and PCAEs are frequently close to the maximum solar cycle (Shea and Smart, 2002), but the solar cycle 25 is far from its maximum. Thus, these observations are the evidence of high solar activity during the ascending phase of the current sunspot cycle. It is im-

portant to note that the association of type II radio bursts with space weather drivers such as solar flares, SEPs and coronal mass ejections make them special for space weather (Kumari et al., 2019; Ndacyayisenga et al., 2021). Figure 10 presents the ionospheric irregularities using ROTI in response to the solar flare of 28 March 2022.

Figure 10a reveals strong TEC abnormalities (ROTI > 0.5 TECU min⁻¹) at the M4.0 flare intensity peak. In response to the M4.0 flare, no TEC anomalies are seen in the mid-latitude and equatorial regions (Fig. 10b-c). Furthermore, the suppression of ROTI in the mid-latitude zone is related to the significant SEP, which began about 13:00 UT, as shown in Fig. 11.

This figure shows two peaks in particle intensities at 15:50 and 17:11 UT, respectively. It also indicates a decline in the minimum particle intensity at 16:55 UT. The mid-latitude region above India has an ionospheric irregularity as a result of SEP. As ROTI \geq 0.5 TECU min⁻¹ indicates, the equatorial region (Mbarara station) was impacted by the intensification of the SEP during the ascent towards the second peak.

3.2.3 31 March 2022 event

The type II radio burst observed by *e*-CALLISTO network at Arecibo Observatory in Puerto Rico, USA, from 18:33 to 18:37 UT on 31 March 2022 with the 76–34 MHz frequency range is overlapped by a type IV radio burst that occurred from 18:36 to 18:41 UT. These bursts are associated with GOES soft X-ray flare M9.6 that started at 18:17 UT, peaked

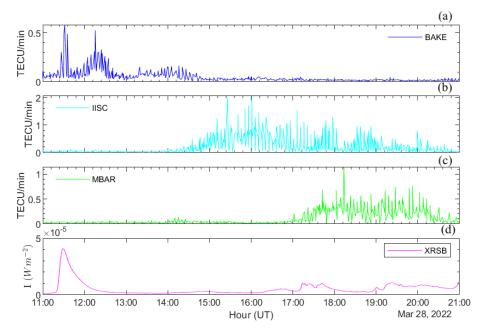


Figure 10. ROTI variability in the (a) high-latitude region, (b) mid-latitude region, (c) equatorial region and (d) associated GOES soft X-ray M4.0 flare.

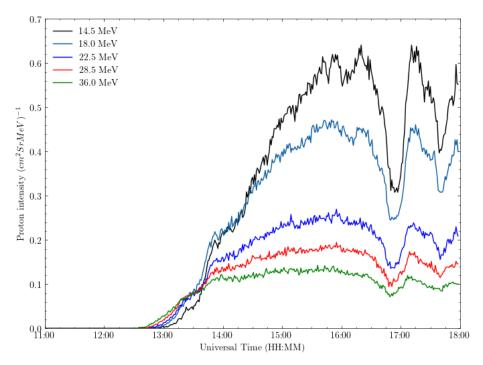


Figure 11. Major SEPs in five energy levels that occurred on 28 March 2022.

at 18:35 UT and stopped at 18:45 UT from NOAA 12975. These events are associated with halo CME (19:12 UT) with speed of $489 \,\mathrm{km}\,\mathrm{s}^{-1}$ and caused a minor storm on 2 April 2022. A major SEP is also seen on this day, beginning at 03:35 UT and peaking at 04:36 UT. It is outside of the burst time range, and no other bursts were reported to correspond

with the SEP (see https://cdaw.gsfc.nasa.gov/CME_list/daily_plots/sephtx/2022_03/sephtx_20220331.png, last access: 16 February 2024). This SEP is assumed to be caused by the CIRs (McDonald et al., 1976; Van Hollebeke et al., 1978; Richardson et al., 1993; Tsurutani et al., 2009) with no GOES soft X-ray flare connected with it. Figure 12 displays

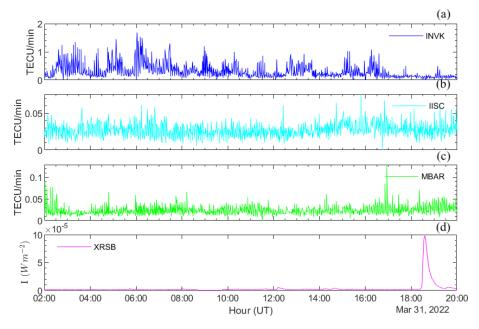


Figure 12. Daily variation in the ionospheric TEC in terms of ROTI (a) in the high-latitude zone (b), in the mid-latitude region and (c) in equatorial region with the (d) associated GOES soft X-ray flare.

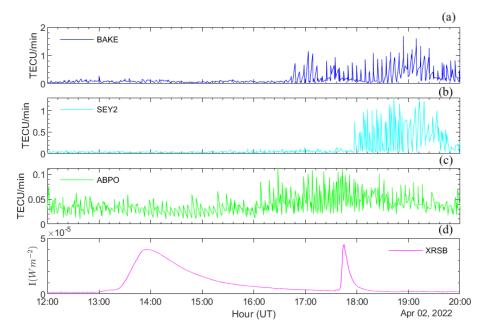


Figure 13. Daily variation in the ionospheric TEC in terms of ROTI (a) in the high-latitude zone, (b) in the mid-latitude region, (c) in the equatorial region and (d) accompanying GOES soft X-ray flare.

the daily fluctuation in the ionospheric TEC in terms of ROTI over (Fig. 12a) high-latitude (INVK), (Fig. 12b) mid-latitude area (IISC), (Fig. 12c) equatorial region (MBAR), and the associated GOES soft X-ray flare flux profile (Fig. 12d).

The significant anomalies in high latitudes are thought to be caused by SEP intensification (Fig. 12a). However, no notable anomalies have been seen in the mid- and equatorial areas as a result of the SEP event. Furthermore, there were no anomalies in any of the locations caused by the M9.6 solar flare. This is believed to be due to electrodynamic coupling of the ionosphere–magnetosphere (Liu et al., 2021; Liu et al., 2021).

3.2.4 2 April 2022 event

The month of April 2022 is also characterized by intense solar activity. On 2 April 2022 between 13:24 and 13:31 UT, a type II radio emission is registered within the 86–30 MHz frequency range followed by a type IV radio emission from 13:28 to 13:35 UT. They are associated with a GOES soft X-ray flare M3.9 that started at 12:56 UT, peaked at 13:55 UT and stopped at 14:44 UT from NOAA 12975. Within the time interval, the SEP takes place at 14:21 UT and peaks at 15:41 UT. Figure 13 illustrates the variability in the ionospheric TEC in response to the GOES soft X-ray flare and SEP simultaneously over different regions of the globe (Fig. 13a–c).

Figure 13 clearly shows no significant ionospheric TEC variation caused by the development of the M3.9 flare, as well as from the occurrence of SEP in this time frame over all regions (Fig. 13a-c). It should be noted that the particles that are not deflected by the magnetosphere become trapped in the Earth's magnetic field (Oran et al., 2022). Another M4.3 solar flare erupted from the same active region (AR12975) at 17:34 UT, peaked at 17:44 UT, and ended at 17:51 UT. The e-CALLISTO has not detected any radio events and neither has been reported by the Space Weather Prediction Centre (SWPC). According to Fig. 13, substantial fluctuation in the ROTI in the high-latitude region (BAKE) began before the second solar flare and is thought to be manifested by the SEP interaction with the magnetosphere. However, the irregularity in ROTI began near the peak of the second flare in midlatitude (Fig. 13b), and it is assumed to be a response to that flare. The equatorial region is unaffected by the three occurrences (Fig. 13c). Using the instance scenarios above, it is vital to note that the solar flare lasts between 15 min and 2 h, resulting in continuous ionization throughout the event (Tsurutani et al., 2009). Furthermore, the SEPs come quickly after the flare, depending on the particle's kinetic energy, pitch angle and magnetic connectivity (Hilchenbach et al., 2003; Tsurutani et al., 2009).

4 Conclusions

In this study, we report on an analysis of 32 well-separated type II radio bursts observed by e-CALLISTO network from May 2021 to December 2022. The parameters of type II radio bursts, such as bandwidth, drift rates and starting frequency are used to derive the corresponding shock parameters: the shock speed, Alfvén speed, Mach number and magnetic field strength. The shock and Alfvén speeds are estimated in the range of 504–1282 and 368–826 km⁻¹, respectively, at heliocentric distance ~ 1 –2 R_{\odot} . The range of measurements is consistent with the earlier works, including the Alfvén speed with 550–400 km⁻¹ given in Cho et al. (2007) at ~ 1.6 –2.1 R_{\odot} . The Alfvén speed of the order of 140 to 460 km⁻¹ at heliocentric distance ~ 1.2 –1.5 R_{\odot} is re-

ported in Gopalswamy (2011), while Kim et al. (2012) inferred Alfvén speed in the range of 259–982 km⁻¹ is over 3–15 R_{\odot} . The shock speed estimated agrees well with the works of Cunha-Silva et al. (2015) and Minta et al. (2023), who found shock speed of the order of 200 to 810 km⁻¹. Using the Rankine-Hugoniot approximation, the Mach number of the order of 1.1 to 1.8 is obtained and the magnetic field strength in the range of $\sim 7.8-0.7 G$, which is fitted with a single power law $B(r) = 6.07r^{-3.96}G$ at the same heliocentric distance. The range of the Mach number is in good agreement with the range of Mach number of $1.59 < M_A < 2.53$ reported by Mann et al. (2022) and $M_A \ge 1.5$ by Su et al. (2022). Our magnetic field strength estimate of the order \sim 7.8–0.7 G at \sim 1–2 R_{\odot} is well consistent with the work of Vršnak et al. (2002), who reported the magnetic field strength of 1–8 G at $\sim 1.6 R\odot$ and also with 6–5 G at ~ 1.5 –1.7 $R\odot$, as found in Ramesh et al. (2010). According to the current research, 19 of the 32 type II radio events are precursors for space weather because they are connected to immediate space weather phenomena like radio blackouts and polar cap absorption events, exhibit band-splitting characteristics or are followed by type III and IV bursts. The current study's findings also reveal that ionospheric disturbances are common depending on the strength of flare classes and/or SEPs, as evidenced by ROTI irregularities, and solar radio type II observations are used as indicators in this situation. This article demonstrates that because type II bursts are connected to space weather hazards, understanding various physical properties of type II bursts aids in the prediction and forecast of space weather.

Code availability. Code for processing dynamic spectra are available on the *e*-CALLISTO website. The code for ROTI computation are accessible at https://www.mathworks.com/matlabcentral/fileexchange/129239-programs-to-compute-rot-and-roti (Okoh, 2024).

Data availability. The authors also thank the providers of all the data used from SOHO/LASCO, NOAA, GOES, SWPC, the African Geodetic Reference Frame (http://afrefdata.org, AFREF, 2024), Solar Monitor (https://solarmonitor.org/, Solar Monitor, 2024), Coordinated Data Analysis Web (https://cdaweb.gsfc.nasa.gov/, NASA, 2024) and the UNAVCO Archive of GNSS Data (https://www.unavco.org/, EarthScope Consortium, 2024).

Author contributions. TN, JU, JCU and DIO conceived the presented idea and the design of the study. TN manually gathered the data used. CM and DIO helped with the programming for the data analysis. Analysis and interpretation of the results were done by TN, who later drafted the paper. This article has been reviewed by JU, JCU, ABR, DIO, KSR and CK.

Competing interests. The contact author has declared that none of the authors has any competing interests.

Disclaimer. Publisher's note: Copernicus Publications remains neutral with regard to jurisdictional claims made in the text, published maps, institutional affiliations, or any other geographical representation in this paper. While Copernicus Publications makes every effort to include appropriate place names, the final responsibility lies with the authors.

Acknowledgements. This work has been supported by International Science Programme (ISP) through Rwanda Astrophysics, Space and Climate Science Research Group (RASCSRG) and Centre for atmospheric Research through National Space Research and Development Agency, Abuja, Nigeria. The authors thank FHNW, Institute for Data Science in Brugg/Windisch, Switzerland, for hosting the e-CALLISTO network and the individual CALLISTO operators such as the Geophysical Institute at the University of Alaska Fairbanks, Arecibo Observatory and the Astronomical Society of South Australia. Finally, the authors would like to thank the anonymous referees for their useful comments and suggestions during the review of this paper.

Review statement. This paper was edited by Margit Haberreiter and reviewed by two anonymous referees.

References

- AFREF: AFREF Reference Station Web Server, http://afrefdata.org (last access: 12 February 2024), 2024.
- Ahluwalia, H. S.: Forecast for sunspot cycle 25 activity, Adv. Space Res., 69, 794–797, https://doi.org/10.1016/j.asr.2021.09.035, 2022.
- Al-Awadi, R. S., Al-Taai, O. T., and Abdullah, S. A.: Assessment of X-Ray Effects on HF Radio Communications, IOP C. Ser. Earth Env., 1223, 012003, https://doi.org/10.1088/1755-1315/1223/1/012003, 2023.
- Amory-Mazaudier, C., Menvielle, M., Curto, J.-J., and Le Huy, M.: Recent Advances in Atmospheric, Solar-Terrestrial Physics and Space Weather From a North-South network of scientists [2006–2016] Part A: Tutorial, Sun and Geosphere, 12, 1–19, 2017.
- Azzouzi, I., Migoya-Orué, Y., Amory Mazaudier, C., Fleury, R., Radicella, S. M., and Touzani, A.: Signatures of solar event at middle and low latitudes in the Europe-African sector, during geomagnetic storms, October 2013, Adv. Space Res., 56, 2040–2055, https://doi.org/10.1016/j.asr.2015.06.010, 2015.
- Benz, A. O., Monstein, C., and Meyer, H.: Callisto A New Concept for Solar Radio Spectrometers, Sol. Phys., 226, 143–151, https://doi.org/10.1007/s11207-005-5688-9, 2005.
- Benz, A. O., Monstein, C., Meyer, H., Manoharan, P. K., Ramesh, R., Altyntsev, A., Lara, A., Paez, J., and Cho, K. S.: A World-Wide Net of Solar Radio Spectrometers: e-CALLISTO, Earth Moon Planets, 104, 277–285, https://doi.org/10.1007/s11038-008-9267-6, 2009.

- Brajša, R., Verbanac, G., Bandić, M., Hanslmeier, A., Skokić, I., and Sudar, D.: A prediction for the 25th solar cycle maximum amplitude, Astron. Nachr., 343, e13960, https://doi.org/10.1002/asna.202113960, 2022.
- Brueckner, G. E., Howard, R. A., Koomen, M. J., Korendyke, C. M., Michels, D. J., Moses, J. D., Socker, D. G., Dere, K. P., Lamy, P. L., Llebaria, A., Bout, M. V., Schwenn, R., Simnett, G. M., Bedford, D. K., and Eyles, C. J.: The Large Angle Spectroscopic Coronagraph (LASCO), Sol. Phys., 162, 357–402, https://doi.org/10.1007/BF00733434, 1995.
- Cairns, I. H., Knock, S. A., Robinson, P. A., and Kuncic, Z.: Type II Solar Radio Bursts: Theory and Space Weather Implications, Space Sci. Rev., 107, 27–34, https://doi.org/10.1023/A:1025503201687, 2003.
- Cane, H. V. and Erickson, W. C.: Studies of Space Weather Using Solar Radio Bursts, in: From Clark Lake to the Long Wavelength Array: Bill Erickson's Radio Science, edited by: Kassim, N., Perez, M., Junor, W., and Henning, P., vol. 345, Astronomical Society of the Pacific Conference Series, ASP Conference Series, 345, p. 133, 2005.
- Carley, E. P., Vilmer, N., Simões, P. J. A., and Ó Fearraigh, B.: Estimation of a coronal mass ejection magnetic field strength using radio observations of gyrosynchrotron radiation, A&A, 608, A137, https://doi.org/10.1051/0004-6361/201731368, 2017.
- Carley, E. P., Cecconi, B., Reid, H. A., Briand, C., Sasikumar Raja,
 K., Masson, S., Dorovskyy, V., Tiburzi, C., Vilmer, N., Zucca, P.,
 Zarka, P., Tagger, M., Grießmeier, J.-M., Corbel, S., Theureau,
 G., Loh, A., and Girard, J. N.: Observations of Shock Propagation through Turbulent Plasma in the Solar Corona, Astrophys.
 J., 921, 3, https://doi.org/10.3847/1538-4357/ac1acd, 2021.
- Cherniak, I., Zakharenkova, I., and Krankowski, A.: Approaches for modeling ionosphere irregularities based on the TEC rate index, Earth Planet. Space, 66, 165, https://doi.org/10.1186/PREACCEPT-1949710399128347, 2014.
- Chernov, G. and Fomichev, V.: On the Issue of the Origin of Type II Solar Radio Bursts, Astrophys. J., 922, 82, https://doi.org/10.3847/1538-4357/ac1f32, 2021.
- Cho, K. S., Lee, J., Gary, D. E., Moon, Y. J., and Park, Y. D.: Magnetic Field Strength in the Solar Corona from Type II Band Splitting, Astrophys. J., 665, 799–804, https://doi.org/10.1086/519160, 2007.
- Cho, K.-S., Gopalswamy, N., Kwon, R.-Y., Kim, R.-S., and Yashiro, S.: A high-frequency type ii solar radio burst associated with the 2011 february 13 coronal mass ejection, Astrophys. J., 765, 148, https://doi.org/10.1088/0004-637X/765/2/148, 2013.
- Cunha-Silva, R. D., Fernandes, F. C. R., and Selhorst, C. L.: Solar type II radio bursts associated with CME expansions as shown by EUV waves, A& A, 578, A38, https://doi.org/10.1051/0004-6361/201425388, 2015.
- Dang, T., Li, X., Luo, B., Li, R., Zhang, B., Pham, K., Ren, D., Chen, X., Lei, J., and Wang, Y.: Unveiling the Space Weather During the Starlink Satellites Destruction Event on 4 February 2022, Space Weather, 20, e2022SW003152, https://doi.org/10.1029/2022SW003152, 2022.
- Du, Z. L.: The solar cycle: predicting the peak of solar cycle 25, Astrophys. Space Sci., 365, 104, https://doi.org/10.1007/s10509-020-03818-1, 2020.

- Dugassa, T., Habarulema, J. B., and Nigussie, M.: Equatorial and low-latitude ionospheric TEC response to CIR-driven geomagnetic storms at different longitude sectors, Adv. Space Res., 66, 1947–1966, https://doi.org/10.1016/j.asr.2020.07.003, 2020.
- Dulk, G. A. and McLean, D. J.: Coronal magnetic fields, Sol. Phys., 57, 279–295, https://doi.org/10.1007/BF00160102, 1978.
- EarthScope Consortium: GNSS Data, https://www.unavco.org/ (last access: 12 February 2024), 2024.
- Fleishman, G. D., Gary, D. E., Chen, B., Kuroda, N., Yu, S., and Nita, G. M.: Decay of the coronal magnetic field can release sufficient energy to power a solar flare, Science, 367, 278–280, https://doi.org/10.1126/science.aax6874, 2020.
- Gopalswamy, N.: Coronal Mass Ejections and Solar Radio Emissions, in: Planetary, Solar and Heliospheric Radio Emissions (PRE VII), edited by: Rucker, H. O., Kurth, W. S., Louarn, P., and Fischer, G., 325–342, https://doi.org/10.1553/PRE7s325, 2011.
- Gopalswamy, N. and Yashiro, S.: The strength and radial profile of the coronal magnetic field from the standoff distance of a coronal mass ejection-driven shock, Astrophys. J. Lett., 736, L17, https://doi.org/10.1088/2041-8205/736/1/L17, 2011.
- Gopalswamy, N., Lara, A., Kaiser, M. L., and Bougeret, J. L.: Near-Sun and near-Earth manifestations of solar eruptions, J. Geophys. Res., 106, 25261–25278, https://doi.org/10.1029/2000JA004025, 2001.
- Gopalswamy, N., Nitta, N., Akiyama, S., Mäkelä, P., and Yashiro, S.: Coronal magnetic field measurement from euv images made by the solar dynamics observatory, Astrophys. J., 744, 72, https://doi.org/10.1088/0004-637X/744/1/72, 2011.
- Gopalswamy, N., Xie, H., Mäkelä, P., Yashiro, S., Akiyama, S., Uddin, W., Srivastava, A., Joshi, N., Chandra, R., Manoharan, P., Mahalakshmi, K., Dwivedi, V., Jain, R., Awasthi, A., Nitta, N., Aschwanden, M., and Choudhary, D.: Height of shock formation in the solar corona inferred from observations of type II radio bursts and coronal mass ejections, Adv. Space Res., 51, 1981–1989, https://doi.org/10.1016/j.asr.2013.01.006, 2013.
- Gopalswamy, N., Yashiro, S., Mäkelä, P., Xie, H., Akiyama, S., and Monstein, C.: Extreme Kinematics of the 2017 September 10 Solar Eruption and the Spectral Characteristics of the Associated Energetic Particles, Astrophys. J., 863, L39, https://doi.org/10.3847/2041-8213/aad86c, 2018.
- Gosling, J. T. and Pizzo, V. J.: Formation and Evolution of Corotating Interaction Regions and Their Three Dimensional Structure, in: Corotating Interaction Regions. Series: Space Sciences Series of ISSI, edited by: Balogh, A., Gosling, J. T., Jokipii, J. R., Kallenbach, R., and Kunow, H., vol. 7, 21–52, https://doi.org/10.1007/978-94-017-1179-1_3, 1999.
- Grechnev, V. V., Afanasyev, A. N., Uralov, A. M., Chertok, I. M., Eselevich, M. V., Eselevich, V. G., Rudenko, G. V., and Kubo, Y.: Coronal Shock Waves, EUV Waves, and Their Relation to CMEs. III. Shock-Associated CME/EUV Wave in an Event with a Two-Component EUV Transient, Sol. Phys., 273, 461–477, https://doi.org/10.1007/s11207-011-9781-y, 2011.
- Habarulema, J. B., Tshisaphungo, M., Katamzi-Joseph, Z. T., Matamba, T. M., and Nndanganeni, R.: Ionospheric Response to the M- and X-Class Solar Flares of 28 October 2021 Over the African Sector, Space Weather, 20, e2022SW003104, https://doi.org/10.1029/2022SW003104, 2022.
- Habyarimana, V., Habarulema, J. B., Okoh, D., Dugassa, T., and Uwamahoro, J. C.: Single station modelling of ionospheric irreg-

- ularities using artificial neural networks, Astrophys. Space Sci., 368, 105, https://doi.org/10.1007/s10509-023-04261-8, 2023.
- Hapgood, M., Liu, H., and Lugaz, N.: SpaceX–Sailing Close to the Space Weather?, Space Weather, 20, e2022SW003074, https://doi.org/10.1029/2022SW003074, 2022.
- Hilchenbach, M., Sierks, H., Klecker, B., Bamert, K., and Kallenbach, R.: Velocity Dispersion Of Energetic Particles Observed By SOHO/CELIAS/STOF, in: Solar Wind Ten, edited by Velli, M., Bruno, R., Malara, F., and Bucci, B., vol. 679, American Institute of Physics Conference Series, 106–109, https://doi.org/10.1063/1.1618552, 2003.
- Kallunki, J., McKay, D., and Tornikoski, M.: First Type III Solar Radio Bursts of Solar Cycle 25, Sol. Phys., 296, 57, https://doi.org/10.1007/s11207-021-01790-9, 2021.
- Kataoka, R., Shiota, D., Fujiwara, H., Jin, H., Tao, C., Shinagawa, H., and Miyoshi, Y.: Unexpected space weather causing the reentry of 38 Starlink satellites in February 2022, J. Space Weather Spac., 12, 41, https://doi.org/10.1051/swsc/2022034, 2022.
- Kavanagh, A. J., Marple, S. R., Honary, F., McCrea, I. W., and Senior, A.: On solar protons and polar cap absorption: constraints on an empirical relationship, Ann. Geophys., 22, 1133–1147, https://doi.org/10.5194/angeo-22-1133-2004, 2004.
- Kim, R.-S., Gopalswamy, N., Moon, Y.-J., Cho, K.-S., and Yashiro, S.: Magnetic field strength in the upper solar corona using whitelight shock structures surrounding coronal mass ejections, Astrophys. J., 746, 118, https://doi.org/10.1088/0004-637x/746/2/118, 2012.
- Kishore, P., Ramesh, R., Hariharan, K., Kathiravan, C., and Gopalswamy, N.: Constraining the solar coronal magnetic field strength using split-band type ii radio burst observations, 832, 59, https://doi.org/10.3847/0004-637X/832/1/59, 2016.
- Klein, K.-L., Musset, S., Vilmer, N., Briand, C., Krucker, S., Francesco Battaglia, A., Dresing, N., Palmroos, C., and Gary, D. E.: The relativistic solar particle event on 28 October 2021: Evidence of particle acceleration within and escape from the solar corona, A&A, 663, A173, https://doi.org/10.1051/0004-6361/202243903, 2022.
- Kouloumvakos, A., Rouillard, A., Warmuth, A., Magdalenic, J., Jebaraj, I. C., Mann, G., Vainio, R., and Monstein, C.: Coronal Conditions for the Occurrence of Type II Radio Bursts, Astrophys. J., 913, 99, https://doi.org/10.3847/1538-4357/abf435, 2021.
- Koval, A., Stanislavsky, A., Karlický, M., Wang, B., Yerin, S., Konovalenko, A., and Bárta, M.: Morphology of Solar Type II Bursts Caused by Shock Propagation through Turbulent and Inhomogeneous Coronal Plasma, Astrophys. J., 952, 51, https://doi.org/10.3847/1538-4357/acdbcc, 2023.
- Kumar, S. and Singh, A.: Effect of solar flares on ionospheric TEC at Varanasi, near EIA crest, during solar minimum period, Indian J. Radio Space, 41, 141–147, 2012.
- Kumari, A., Ramesh, R., Kathiravan, C., and Wang, T. J.: Addendum to: Strength of the Solar Coronal Magnetic Field A Comparison of Independent Estimates Using Contemporaneous Radio and White-Light Observations, Sol. Phys., 292, 177, https://doi.org/10.1007/s11207-017-1203-3, 2017.
- Kumari, A., Ramesh, R., Kathiravan, C., Wang, T. J., and Gopalswamy, N.: Direct Estimates of the Solar Coronal Magnetic Field Using Contemporaneous Extreme-ultraviolet, Ra-

- dio, and White-light Observations, Astrophys. J., 881, 24, https://doi.org/10.3847/1538-4357/ab2adf, 2019.
- Kumari, A., Morosan, D. E., and Kilpua, E. K. J.: On the Occurrence of Type IV Solar Radio Bursts in Solar Cycle 24 and Their Association with Coronal Mass Ejections, Astrophys. J., 906, 79, https://doi.org/10.3847/1538-4357/abc878, 2021.
- Lata Soni, S., Ebenezer, E., and lal Yadav, M.: Multi-wavelength analysis of CME-driven shock and Type II solar radio burst band-splitting, Astrophys. Space Sci., 366, 31, https://doi.org/10.1007/s10509-021-03933-7, 2021.
- Leblanc, Y., Dulk, G. A., and Bougeret, J.-L.: Tracing the Electron Density from the Corona to 1au, Sol. Phys., 183, 165–180, https://doi.org/10.1023/A:1005049730506, 1998.
- Liu, J., Qian, L., Maute, A., Wang, W., Richmond, A. D., Chen, J., Lei, J., Zhang, Q., and Xing, Z.: Electrodynamical Coupling of the Geospace System During Solar Flares, J. Geophys. Res.-Space, 126, e2020JA028569, https://doi.org/10.1029/2020JA028569, 2021.
- Liu, J., Wang, W., Qian, L., Lotko, W., Burns, A. G., Pham, K., Lu, G., Solomon, S. C., Liu, L., Wan, W., Anderson, B. J., Coster, A., and Wilder, F.: Solar flare effects in the Earth's magnetosphere, Nat. Phys., 17, 807–812, https://doi.org/10.1038/s41567-021-01203-5, 2021.
- Liu, J. Y., Lin, C. H., Tsai, H. F., and Liou, Y. A.: Ionospheric solar flare effects monitored by the ground-based GPS receivers: Theory and observation, J. Geophys. Res.-Space, 109, A01307, https://doi.org/10.1029/2003JA009931, 2004.
- Liu, J. Y., Lin, C. H., Chen, Y. I., Lin, Y. C., Fang, T. W., Chen, C. H., Chen, Y. C., and Hwang, J. J.: Solar flare signatures of the ionospheric GPS total electron content, J. Geophys. Res.-Space, 111, A05308, https://doi.org/10.1029/2005JA011306, 2006.
- Liu, X., Yuan, Y., Tan, B., and Li, M.: Observational Analysis of Variation Characteristics of GPS-Based TEC Fluctuation over China, ISPRS Int. J. Geo-Inf., 5, 237, https://doi.org/10.3390/ijgi5120237, 2016.
- Liu, Y., Li, Z., Fu, L., Wang, J., Radicella, S. M., and Zhang, C.: Analyzing Ionosphere TEC and ROTI Responses on 2010 August High Speed Solar Winds, IEEE Access, 7, 29788–29804, https://doi.org/10.1109/ACCESS.2019.2897793, 2019.
- Maguire, C. A., Carley, E. P., McCauley, J., and Gallagher, P. T.: Evolution of the Alfvén Mach number associated with a coronal mass ejection shock, A & A, 633, A56, https://doi.org/10.1051/0004-6361/201936449, 2020.
- Maia, D., Pick, M., Vourlidas, A., and Howard, R.: Development of Coronal Mass Ejections: Radio Shock Signatures, Astrophys. J., 528, L49–L51, https://doi.org/10.1086/312421, 2000.
- Mann, G., Vocks, C., Warmuth, A., Magdalenic, J., Bisi, M., Carley, E., Dabrowski, B., Gallagher, P., Krankowski, A., Matyjasiak, B., Rotkaehl, H., and Zucca, P.: Excitation of Langmuir waves at shocks and solar type II radio bursts, A&A, 660, A71, https://doi.org/10.1051/0004-6361/202142201, 2022.
- McDonald, F. B., Teegarden, B. J., Trainor, J. H., von Rosenvinge, T. T., and Webber, W. R.: The interplanetary acceleration of energetic nucleons, Astrophys. J. Let., 203, L149–L154, https://doi.org/10.1086/182040, 1976.
- Minta, F. N., Nozawa, S., Kamen, K., Elsaid, A., and Ayman, A.: Assessing the spectral characteristics of band splitting type II radio bursts observed by CALLISTO spectrometers, arXiv [preprint], https://doi.org/10.48550/arXiv.2301.13839, 2023.

- Mitra, A. P.: Polar Cap Absorption Events, Springer Netherlands, Dordrecht, 252–278, ISBN 978-94-010-2231-6, https://doi.org/10.1007/978-94-010-2231-6_11, 1974.
- NASA: Coordinated Data Analysis Web (CDAWeb), https://cdaweb.gsfc.nasa.gov/ (last access: 14 February 2024), 2024.
- Ndacyayisenga, T., Uwamahoro, J., Sasikumar Raja, K., and Monstein, C.: A statistical study of solar radio Type III bursts and space weather implication, Adv. Space Res., 67, 1425–1435, https://doi.org/10.1016/j.asr.2020.11.022, 2021.
- Nedal, M., Mahrous, A., and Youssef, M.: Predicting the arrival time of CME associated with type-II radio burst using neural networks technique, Astrophys. Space Sci., 364, 161, https://doi.org/10.1007/s10509-019-3651-8, 2019.
- Newkirk, Gordon, J.: Structure of the Solar Corona, Annu. Rev. Astron. Astr., 5, 213, https://doi.org/10.1146/annurev.aa.05.090167.001241, 1967.
- Nindos, A.: Incoherent Solar Radio Emission, Frontiers in Astronomy and Space Sciences, 7, 57, https://doi.org/10.3389/fspas.2020.00057, 2020.
- Nindos, A., Aurass, H., Klein, K. L., and Trottet, G.: Radio Emission of Flares and Coronal Mass Ejections. Invited Review, Sol. Phys., 253, 3–41, https://doi.org/10.1007/s11207-008-9258-9, 2008.
- Okoh, D.: **Programs** to Compute ROT and ROTI, MATLAB Central File Exchange [code], https: //www.mathworks.com/matlabcentral/fileexchange/ 129239-programs-to-compute-rot-and-roti access: 4 July 2024), 2024.
- Oljira, A.: A study of Solar Flares and Geomagnetic Storms Impact on Total Electron Content Over High-Latitude Region During July–November 2021: The Case of Tromso Station, Adv. Space Res., 72, 3868–3881, https://doi.org/10.1016/j.asr.2023.06.051, 2023.
- Oran, R., Weiss, B. P., De Soria Santacruz-Pich, M., Jun, I., Lawrence, D. J., Polanskey, C. A., Ratliff, J. M., Raymond, C. A., Ream, J. B., Russell, C. T., Shprits, Y. Y., Zuber, M. T., and Elkins-Tanton, L. T.: Maximum Energies of Trapped Particles Around Magnetized Planets and Small Bodies, Geophys. Res. Lett., 49, e2021GL097014, https://doi.org/10.1029/2021GL097014, 2022.
- Payne-Scott, R., Yabsley, D. E., and Bolton, J. G.: Relative Times of Arrival of Bursts of Solar Noise on Different Radio Frequencies, Nature, 160, 256–257, https://doi.org/10.1038/160256b0, 1947.
- Perrone, L., Alfonsi, L., Romano, V., and de Franceschi, G.: Polar cap absorption events of November 2001 at Terra Nova Bay, Antarctica, Ann. Geophys., 22, 1633–1648, https://doi.org/10.5194/angeo-22-1633-2004, 2004.
- Pi, X., Mannucci, A. J., Lindqwister, U. J., and Ho, C. M.: Monitoring of global ionospheric irregularities using the Worldwide GPS Network, Geophys. Res. Lett., 24, 2283–2286, https://doi.org/10.1029/97GL02273, 1997.
- Pick, M., Forbes, T. G., Mann, G., Cane, H. V., Chen, J., Ciaravella, A., Cremades, H., Howard, R. A., Hudson, H. S., Klassen, A., Klein, K. L., Lee, M. A., Linker, J. A., Maia, D., Mikic, Z., Raymond, J. C., Reiner, M. J., Simnett, G. M., Srivastava, N., Tripathi, D., Vainio, R., Vourlidas, A., Zhang, J., Zurbuchen, T. H., Sheeley, N. R., and Marqué, C.: Multi-Wavelength Observations of CMEs and Associated Phenomena.

- Report of Working Group F, Space Sci. Rev., 123, 341–382, https://doi.org/10.1007/s11214-006-9021-1, 2006.
- Ramesh, R., Kathiravan, C., and Sastry, C. V.: Estimation of magnetic field in the solar coronal streamers through low frequency radio observations, Astrophys. J., 711, 1029–1032, https://doi.org/10.1088/0004-637x/711/2/1029, 2010.
- Ranta, H., Ranta, A., Yousef, S. M., Burns, J., and Stauning, P.: D-region observations of polar cap absorption events during the EISCAT operation in 1981–1989, J. Atmos. Terr. Phys., 55, 751–766, https://doi.org/10.1016/0021-9169(93)90018-T, 1993.
- Reid, H. A. S. and Ratcliffe, H.: A review of solar type III radio bursts, Res. Astron. Astrophys., 14, 773–804, https://doi.org/10.1088/1674-4527/14/7/003, 2014.
- Richardson, I. G., Barbier, L. M., Reames, D. V., and von Rosenvinge, T. T.: Corotating MeV/amu ion enhancements at ≤ 1 AU from 1978 to 1986, J. Geophys. Res.-Space, 98, 13–32, https://doi.org/10.1029/92JA01837, 1993.
- Saito, K., Poland, A. I., and Munro, R. H.: A study of the background corona near solar minimum, Sol. Phys., 55, 121–134, https://doi.org/10.1007/BF00150879, 1977.
- Salmane, H., Weber, R., Abed-Meraim, K., Klein, K.-L., and Bonnin, X.: A method for the automated detection of solar radio bursts in dynamic spectra, J. Space Weather Spac., 8, A43, https://doi.org/10.1051/swsc/2018028, 2018.
- Sarp, V., Kilcik, A., Yurchyshyn, V., Rozelot, J. P., and Ozguc, A.: Prediction of solar cycle 25: a non-linear approach, Mon. Not. R. Astron. Soc., 481, 2981–2985, https://doi.org/10.1093/mnras/sty2470, 2018.
- Sasikumar Raja, K., Ramesh, R., Hariharan, K., Kathiravan, C., and Wang, T. J.: An Estimate of the Magnetic Field Strength Associated with a Solar Coronal Mass Ejection from Low Frequency Radio Observations, Astrophys. J., 796, 56, https://doi.org/10.1088/0004-637X/796/1/56, 2014.
- Sasikumar Raja, K., Janardhan, P., Bisoi, S. K., Ingale, M., Subramanian, P., Fujiki, K., and Maksimovic, M.: Global Solar Magnetic Field and Interplanetary Scintillations During the Past Four Solar Cycles, Sol. Phys., 294, 123, https://doi.org/10.1007/s11207-019-1514-7, 2019.
- Sasikumar Raja, K., Subramanian, P., Ingale, M., Ramesh, R., and Maksimovic, M.: Turbulent Proton Heating Rate in the Solar Wind from 5-45 R_☉, Astrophys. J., 914, 137, https://doi.org/10.3847/1538-4357/abfcd1, 2021.
- Sasikumar Raja, K., Maksimovic, M., Kontar, E. P., Bonnin, X., Zarka, P., Lamy, L., Reid, H., Vilmer, N., Lecacheux, A., Krupar, V., Cecconi, B., Nora, L., and Denis, L.: Spectral Analysis of Solar Radio Type III Bursts from 20 kHz to 410 MHz, Astrophys. J., 924, 58, https://doi.org/10.3847/1538-4357/ac34ed, 2022a.
- Sasikumar Raja, K., Venkata, S., Singh, J., and Raghavendra Prasad, B.: Solar coronal magnetic fields and sensitivity requirements for spectropolarimetry channel of VELC onboard Aditya-L1, Adv. Space Rese., 69, 814–822, https://doi.org/10.1016/j.asr.2021.10.053, 2022b.
- Seemala, G. K. and Valladares, C. E.: Statistics of total electron content depletions observed over the South American continent for the year 2008, Radio Sci., 46, RS5019, https://doi.org/10.1029/2011RS004722, 2011.
- Shea, M. A. and Smart, D. F.: Solar proton event patterns: the rising portion of five solar cycles, Adv. Space Res., 29, 325–330, https://doi.org/10.1016/S0273-1177(01)00592-0, 2002.

- Smerd, S. F., Sheridan, K. V., and Stewart, R. T.: On Split-Band Structure in Type II Radio Bursts from the Sun (presented by S. F. Smerd), in: Coronal Disturbances, edited by: Newkirk, G. A., vol. 57, p. 389, https://doi.org/10.1007/978-94-010-2257-6_47, 1974
- Smerd, S. F., Sheridan, K. V., and Stewart, R. T.: Split-Band Structure in Type II Radio Bursts from the Sun, Astrophys. Lett., 16, 23–28, 1975.
- Solar Monitor: https://solarmonitor.org/ (last access: 19 February 2024), 2024.
- Su, W., Li, T. M., Cheng, X., Feng, L., Zhang, P. J., Chen, P. F., Ding, M. D., Chen, L. J., Guo, Y., Wang, Y., Li, D., and Zhang, L. Y.: Quantifying the Magnetic Structure of a Coronal Shock Producing a Type II Radio Burst, Astrophys. J., 929, 175, https://doi.org/10.3847/1538-4357/ac5fac, 2022.
- Tan, B.: Multi-timescale solar cycles and the possible implications, Astrophys. Space Sci., 332, 65–72, https://doi.org/10.1007/s10509-010-0496-6, 2011.
- Tan, B., Chen, N., Yang, Y.-H., Tan, C., Masuda, S., Chen, X., and Misawa, H.: Solar Fast-drifting Radio Bursts in an X1.3 Flare on 2014 April 25, Astrophys. J., 885, 90, https://doi.org/10.3847/1538-4357/ab4718, 2019.
- Temmer, M., Veronig, A. M., Kontar, E. P., Krucker, S., and Vršnak, B.: Combined STEREO/RHESSI Study of Coronal Mass Ejections Acceleration and Particle Acceleration in Solar Flares, Astrophys. J., 712, 1410–1420, https://doi.org/10.1088/0004-637x/712/2/1410, 2010.
- Tsurutani, B. T., Verkhoglyadova, O. P., Mannucci, A. J., Lakhina, G. S., Li, G., and Zank, G. P.: A brief review of "solar flare effects" on the ionosphere, Radio Sci., 44, RS0A17, https://doi.org/10.1029/2008RS004029, 2009.
- Umuhire, A. C., Gopalswamy, N., Uwamahoro, J., Akiyama, S., Yashiro, S., and Mäkelä, P.: Properties of High-Frequency Type II Radio Bursts and Their Relation to the Associated Coronal Mass Ejections, Sol. Phys., 296, 27, https://doi.org/10.1007/s11207-020-01743-8, 2021.
- Uwamahoro, J. C., Giday, N. M., Habarulema, J. B., Katamzi-Joseph, Z. T., and Seemala, G. K.: Reconstruction of Storm-Time Total Electron Content Using Ionospheric Tomography and Artificial Neural Networks: A Comparative Study Over the African Region, Radio Sci., 53, 1328–1345, https://doi.org/10.1029/2017RS006499, 2018.
- Van Hollebeke, M. A. I., McDonald, F. B., Trainor, J. H., and von Rosenvinge, T. T.: The radial variation of corotating energetic particle streams in the inner and outer solar system, J. Geophys. Res.-Space, 83, 4723–4731, https://doi.org/10.1029/JA083iA10p04723, 1978.
- Vasanth, V., Umapathy, S., Vršnak, B., and Anna Lakshmi, M.: Characteristics of Type-II Radio Bursts Associated with Flares and CMEs, Sol. Phys., 273, 143–162, https://doi.org/10.1007/s11207-011-9854-y, 2011.
- Vasanth, V., Umapathy, S., Vršnak, B., Žic, T., and Prakash, O.: Investigation of the Coronal Magnetic Field Using a Type II Solar Radio Burst, Sol. Phys., 289, 251–261, https://doi.org/10.1007/s11207-013-0318-4, 2014.
- Vemareddy, P., Démoulin, P., Sasikumar Raja, K., Zhang, J., Gopalswamy, N., and Vasantharaju, N.: Eruption of the EUV Hot Channel from the Solar Limb and Associated

- Moving Type IV Radio Burst, Astrophys. J., 927, 108, https://doi.org/10.3847/1538-4357/ac4dfe, 2022.
- Vourlidas, A., Carley, E. P., and Vilmer, N.: Radio Observations of Coronal Mass Ejections: Space Weather Aspects, Frontiers in Astronomy and Space Sciences, 7, 43, https://doi.org/10.3389/fspas.2020.00043, 2020.
- Vršnak, B., Aurass, H., Magdalenić, J., and Gopalswamy, N.: Band-splitting of coronal and interplanetary type II bursts. I. Basic properties, A & A, 377, 321–329, https://doi.org/10.1051/0004-6361:20011067, 2001.
- Vršnak, B., Magdalenić, J., Aurass, H., and Mann, G.: Bandsplitting of coronal and interplanetary type II bursts. II. Coronal magnetic field and Alfvén velocity, A & A, 396, 673–682, https://doi.org/10.1051/0004-6361:20021413, 2002.
- Wan, W., Yuan, H., Liu, L., and Ning, B.: The sudden increase in ionospheric total electron content caused by the very intense solar flare on july 14, 2000, Sci. China Ser. A, 45, 142–147, https://doi.org/10.1007/BF02889695, 2002.
- Wild, J. P. and McCready, L. L.: Observations of the Spectrum of High-Intensity Solar Radiation at Metre Wavelengths. I. The Apparatus and Spectral Types of Solar Burst Observed, Aust. J. Sci. Res. Ser. A, 3, 387, https://doi.org/10.1071/CH9500387, 1950.

- Wild, J. P., Smerd, S. F., and Weiss, A. A.: Solar Bursts, Ann. Rev. Astron. Astrophys., 1, 291, https://doi.org/10.1146/annurev.aa.01.090163.001451, 1963.
- Zucca, P., Morosan, D. E., Rouillard, A. P., Fallows, R., Gallagher, P. T., Magdalenic, J., Klein, K. L., Mann, G., Vocks, C., Carley, E. P., Bisi, M. M., Kontar, E. P., Rothkaehl, H., Dabrowski, B., Krankowski, A., Anderson, J., Asgekar, A., Bell, M. E., Bentum, M. J., Best, P., Blaauw, R., Breitling, F., Broderick, J. W., Brouw, W. N., Brüggen, M., Butcher, H. R., Ciardi, B., de Geus, E., Deller, A., Duscha, S., Eislöffel, J., Garrett, M. A., Grießmeier, J. M., Gunst, A. W., Heald, G., Hoeft, M., Hörandel, J., Iacobelli, M., Juette, E., Karastergiou, A., van Leeuwen, J., McKay-Bukowski, D., Mulder, H., Munk, H., Nelles, A., Orru, E., Paas, H., Pandey, V. N., Pekal, R., Pizzo, R., Polatidis, A. G., Reich, W., Rowlinson, A., Schwarz, D. J., Shulevski, A., Sluman, J., Smirnov, O., Sobey, C., Soida, M., Thoudam, S., Toribio, M. C., Vermeulen, R., van Weeren, R. J., Wucknitz, O., and Zarka, P.: Shock location and CME 3D reconstruction of a solar type II radio burst with LOFAR, A & A, 615, A89, https://doi.org/10.1051/0004-6361/201732308, 2018.